

GRAMMER GROUP – MARKET DEVELOPMENT 1-9 2016





Passenger Cars - New Registrations

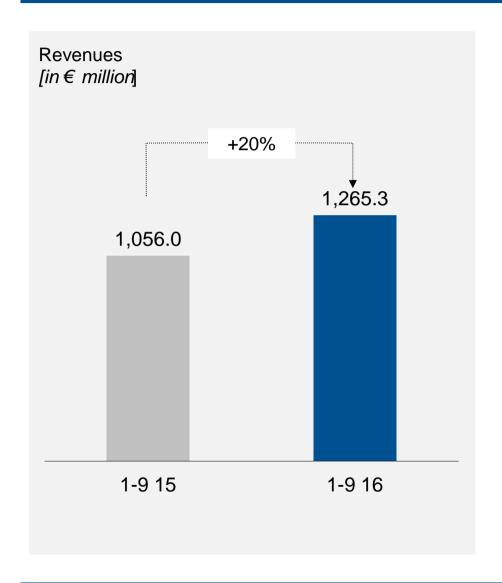
- Global automotive markets with continued positive momentum in the first nine months
- New registrations in the NAFTA with +2%
- China with accelerated high growth +18%
- Western Europe with significant growth +7%
- New registrations in Germany +6%

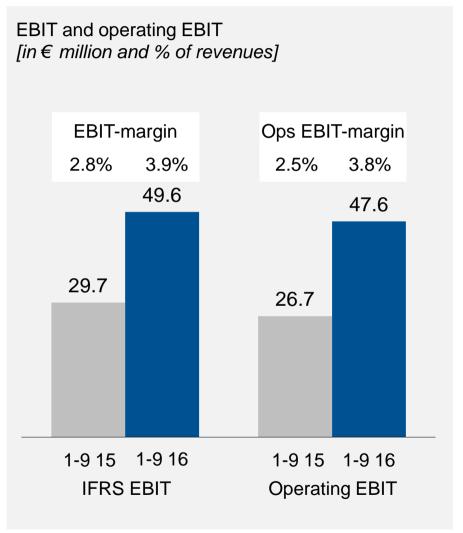
Commercial vehicles (> 6T) – New Registrations

- USA with a decline (-8 %), medium trucks +9%, heavy trucks -21%
- Brazil again with another dramatic slump (-31%)
- China with strong recovery (+20%) after significant market downturn in 2015
- Western Europe (+11%, Germany +7%)
- Agricultural machinery markets with ongoing weakness



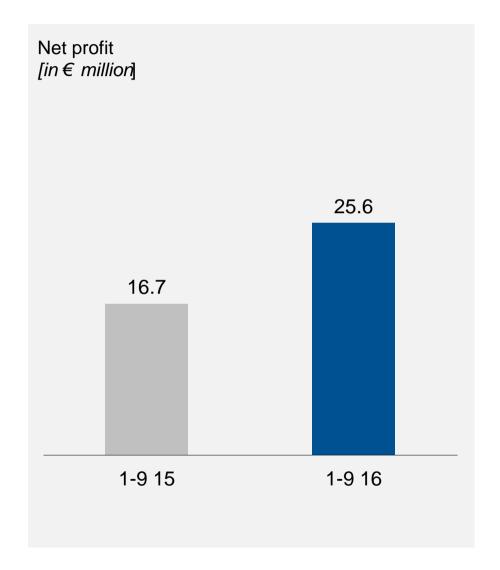


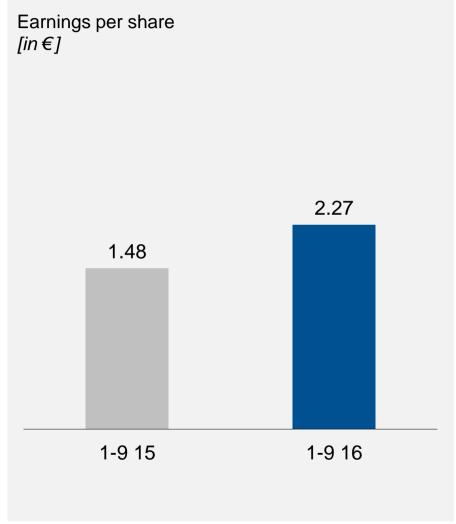






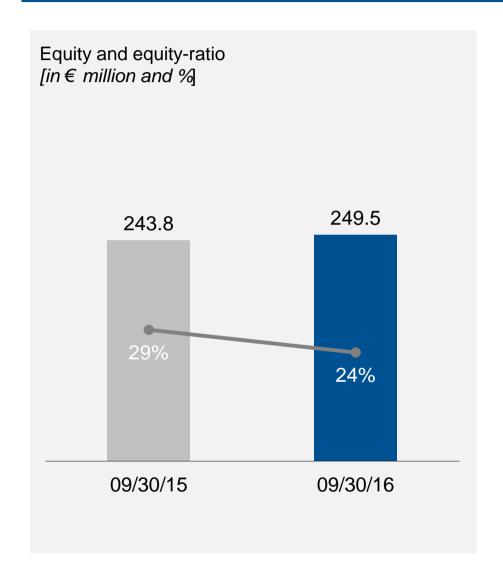


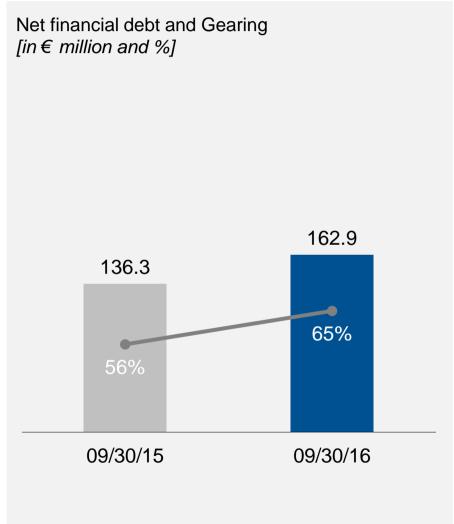






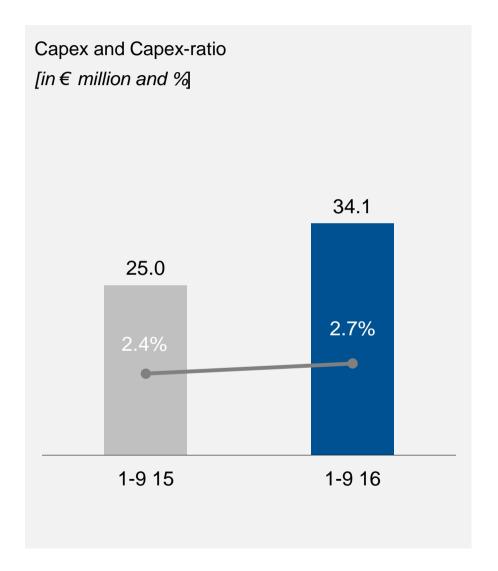


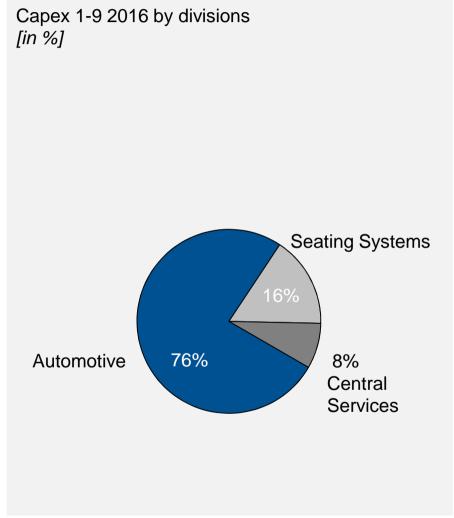






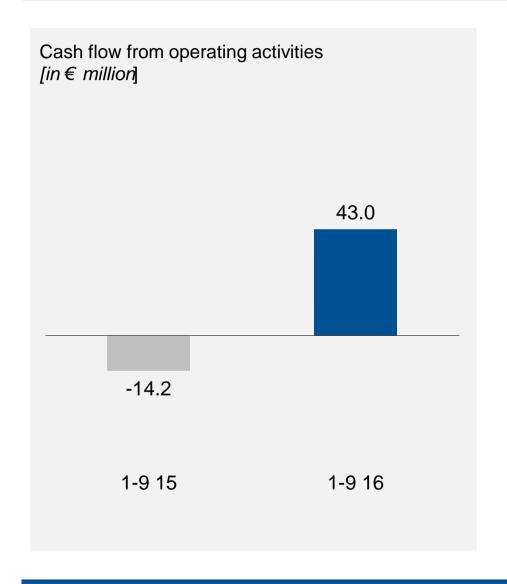


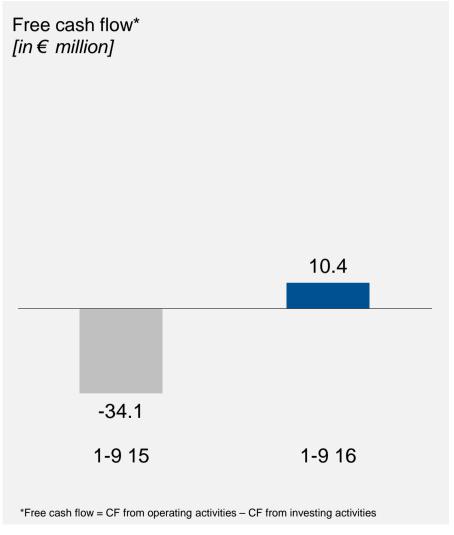






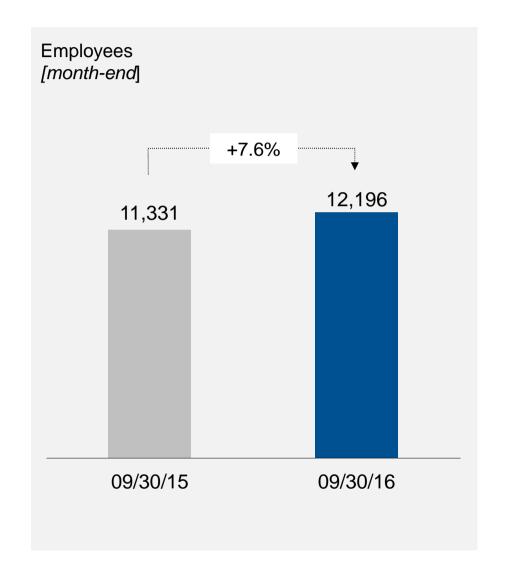


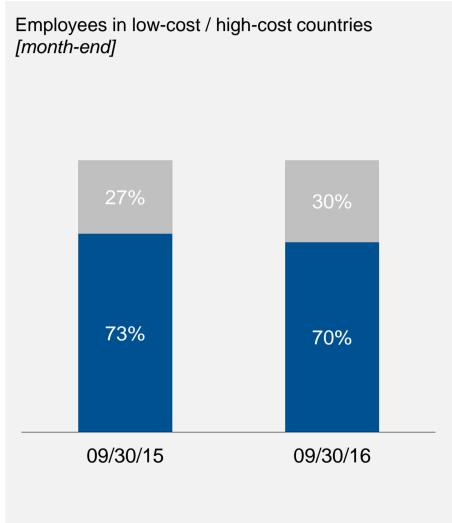








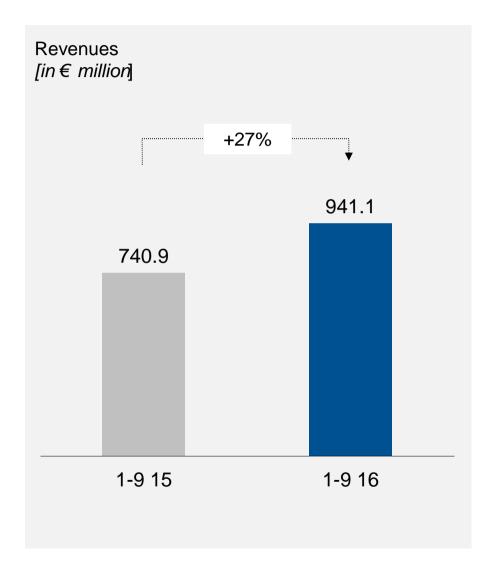


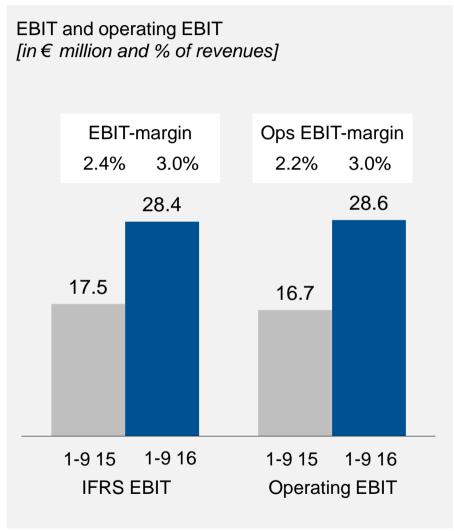


AUTOMOTIVE - DEVELOPMENT 1-9 2016





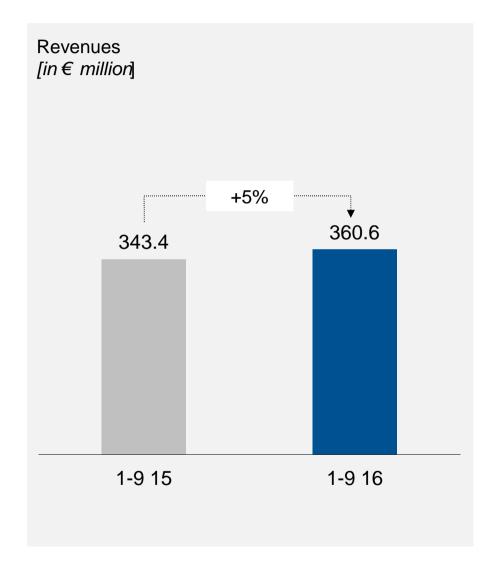


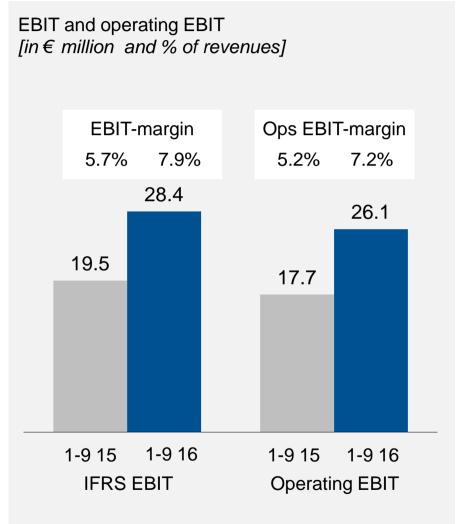


SEATING SYSTEMS – DEVELOPMENT 1-9 2016

Very promising first nine months 2016







GRAMMER GROUP – MARKET OUTLOOK 2016



Global car markets continue to grow. Truck markets with ongoing uncertainties

Car production – 2015 & Forecast 2016					
in % yoy]	Actual 2015	Forecast 2016			
Europe	+4%	+3%			
USA	+3%	+2%			
Brazil	-20%	-12%			
China	+4%	+7%			
World	+1%	+3%			
Source: IHS, September 2016					

Truck production – 2015 & Forecast 2016						
[Trucks > 6t, in % yoy]		Actual 2015	Forecast 2016			
	Europe	+8%	+4%			
	USA	+7%	-15%			
	Brazil	-53%	-21%			
	China	-12%	+8%			
	World	-7%	+2%			
	Source: LMC forecast Q2-2016					

Agricultural market outlook 2016 by our main customers

	Europe	North America	South America			
John Deere*	0% to -5%	-15% to -20%	-15% to -20%			
AGCO Group**	0% to -5%	-10% to -15%	-10% to -15%			
Source: *) John Deere industry forecast as of August 19, 2016 **) AGCO Group market outlook 2016 as of September 30, 2016						

GRAMMER GROUP – OUTLOOK 2016





GRAMMER Group – Outlook 2016:

- Despite the still volatile environment, the GRAMMER Group's business is expected to remain very positive in the fourth quarter of 2016.
- At the Group level (including the REUM Group), GRAMMER forecasts an increase in revenue of more than 15 percent over the previous year to more than EUR 1.66 billion in 2016.
- At over EUR 60 million, Group EBIT in 2016 will also be very substantially up on the previous year.

GRAMMER GROUP

Legal Disclaimer



This presentation has been prepared by Grammer AG solely for investor meetings in November 2016. It has not been independently verified. It does not constitute an offer, invitation or recommendation to purchase or subscribe for any shares or other securities issued by Grammer AG. Nor shall any part of it form the basis of, or be relied upon in connection with, any contract or commitment whatsoever.

Therefore, neither Grammer AG nor any of its affiliates, advisors or representatives shall have any liability whatsoever (in negligence or otherwise) for any loss that may arise from any use of this document or its contents, or which otherwise results from this document.

This presentation includes assumptions, estimates, forecasts and other forward-looking statements, including statements about our beliefs and expectations regarding future developments as well as their effect on the results of Grammer. These statements are based on plans, estimates and projections currently available to the management of Grammer. Therefore, these statements are only valid for the date on which they are made, and we assume no obligation to publicly update them in the light of new information or future events. Furthermore, although management is of the opinion that these statements and their underlying beliefs and expectations are realistic, no guarantee can be given that the expected developments and effects will actually occur. Many factors may cause the actual development to be materially different from the expectations expressed here. Examples of such factors include, but are not limited to, changes in general economic and business conditions, fluctuations in currency exchange rates or interest rates, the launch of competing products, the lack of acceptance of new products or services and changes in business strategy.