



Q1 2007 Results - Conference Call

Amberg, May 14, 2007

Alois Ponnath, Member of the Executive Board, CFO and Spokesman Uwe Wöhner, Member of the Executive Board, Division Automotive

The Presentation Team





Alois Ponnath Member of the Board CFO Spokesman



Uwe Wöhner Member of the Board Division Automotive Labor Relations Director

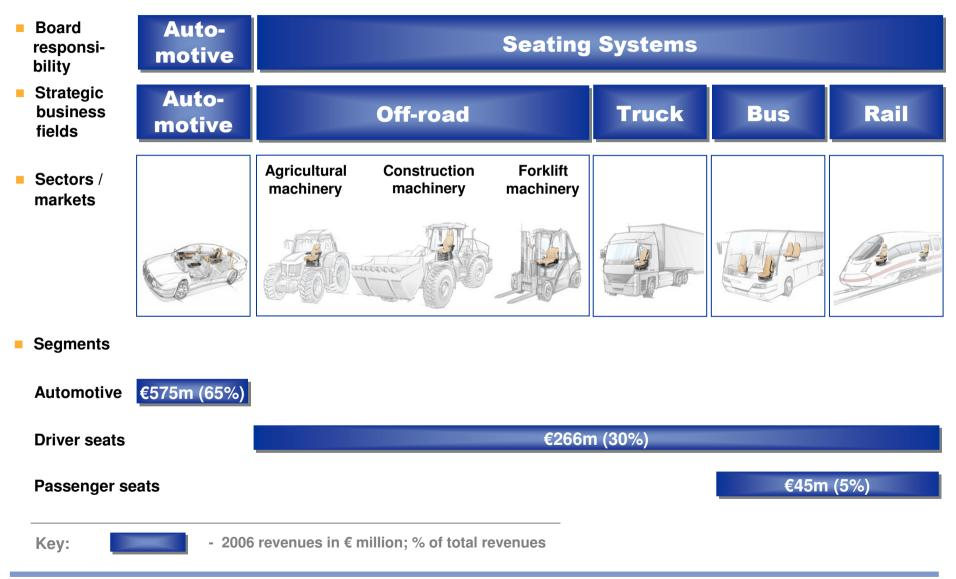


1. GRAMMER: SHORT INTRODUCTION

- 2. HIGHLIGHTS Q1 2007
- 3. FINANCIAL RESULTS Q1 2007
- 4. OUTLOOK 2007
- 5. APPENDIX
- 6. DISCLAIMER

Grammer: Short Introduction







- 1. GRAMMER: SHORT INTRODUCTION
- 2. HIGHLIGHTS Q1 2007
- 3. FINANCIAL RESULTS Q1 2007
- 4. OUTLOOK 2007
- 5. APPENDIX
- 6. DISCLAIMER



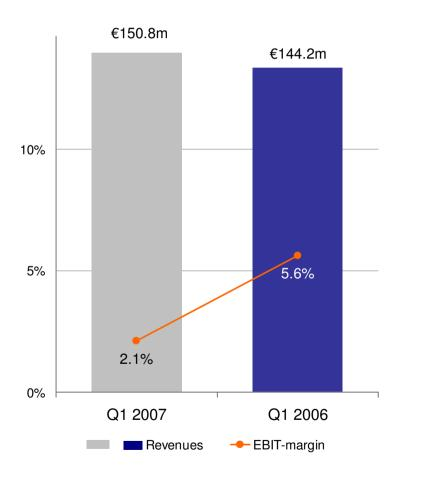
Grammer Group:

- Grammer is benefiting from ongoing high volumes of investment in the utility vehicle sector and from the stable development of the automotive sector in other countries.
- New international projects in the rail division are providing further momentum for growth.
- Positive earnings factors in the Seating division have been overshadowed by the VAT-impact in Germany and various product start-ups in the Automotive division.
- Further increase in raw materials prices for steel and materials based on crude oil.
- Hartmut Müller joined the Executive Board as a new member on February 1, 2007. He will take over overall responsibility for the driver seat and passenger seat segments from July 1, 2007.

Highlights Q1 2007



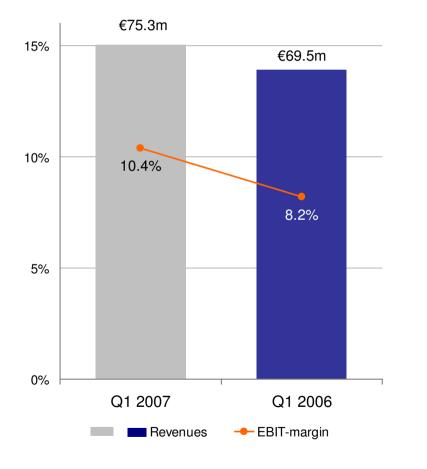
Key facts - Automotive



- Sales up by more than EUR 6 million due to growth in the Chinese market and strong automobile demand, especially in Eastern Europe.
- As expected, Q1 earnings negatively affected by numerous, increasingly complex product start-ups and reduced demand in domestic premium market.
- Successful acquisition of further center console order in SUV market.
- Supervisory Board approves establishment of new sewing and assembly location in Serbia.



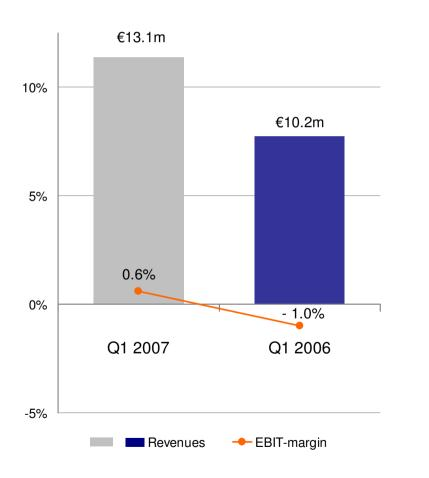
Key facts - Driver seats



- Sales up by almost EUR 6 million in Q1 2007 due to strong order situation in off-road segment and ongoing dynamic performance in truck market.
- Rise in sales and improved cost structures enable earnings to show disproportionate growth.
- Investments in metal process chain at Haselmühl location successfully completed.
- Further rise in steel prices; they are currently 5-10% above the level we estimated for 2007.



Key facts - Passenger seats



- Sales up by further EUR 3 million due to new international projects in rail segment and slight rise in demand in bus segment.
- Increased sales and improved cost structures enable segment to reach breakeven.
- Large number of new projects leading to a high R&D and production demand



- 1. GRAMMER: SHORT INTRODUCTION
- 2. HIGHLIGHTS Q1 2007
- 3. FINANCIAL RESULTS Q1 2007
- 4. OUTLOOK 2007
- 5. APPENDIX
- 6. DISCLAIMER



Grammer Group: Key financial figures - operating

in € '000	Q1 2007	% of revenue	Q1 2006	% of revenue
Revenue	237,670		222,598	
EBITDA	15,802	6.6%	18,264	8.2%
EBIT	10,072	4.2%	12,471	5.6%
Net income	3,622	1.5%	6,008	2.7%
Operating cash flow	-14,517		-5,774	
Free cash flow	-20,653		-9,931	
Earnings per share in €	0.36		0.57	



Grammer Group: Key financial figures - balance sheet

in € '000	Q1 2007	Q1 2006	% change
Assets			
Non-current assets	195,030	189,030	3%
Current assets	304,072	259,161	17%
Liabilities			
Equity	178,688	179,578	0%
Non-current liabilities	143,647	73,046	97%
Current liabilities	176,767	195,567	-10%
Total assets	499,102	448,191	11%
Capital expenditure	6,931	5,147	35%
Equity-to-assets ratio in %	35.8	40.1	-11%
Net debt	79,950	49,098	63%



- 1. GRAMMER: SHORT INTRODUCTION
- 2. HIGHLIGHTS Q1 2007
- 3. FINANCIAL RESULTS Q1 2007
- 4. OUTLOOK 2007
- 5. APPENDIX
- 6. DISCLAIMER



- Expected serial turnover above 2006 level
- Continued price pressure from clients and increasing raw material prices
- Digital start-ups require an overlapping of production resources
- EBIT margin under pressure
- Sales volume higher than previous year
- Agritechnica in September will influence customer demand in the second half of the year
- Purchasing and SCM measures will nearly compensate the negative impact of steel price
- EBIT margin should be stable in view of truck seat development
- Further significant sales growth expected
- Additional development and production capacities required
- Considerable challenges involved in start-up of new projects
- EBIT returns to profitable growth

Driver Seats Automotive



Grammer Group

- Year-on-year sales growth of up to 3-5 % possible
- US dollar exchange rate and oil price could influence the results
- To reach profit targets, it will be necessary to generate cost savings to compensate for the extraordinary expenses incurred on digital start-ups and on the adaptation of direct workers to the normal serial production level
- EBIT margin slightly up on 2006
- Return to a comfortable level of free cash flow



- 1. GRAMMER: SHORT INTRODUCTION
- 2. HIGHLIGHTS Q1 2007
- 3. FINANCIAL RESULTS Q1 2007
- 4. OUTLOOK 2007
- 5. APPENDIX
- 6. DISCLAIMER

Appendix

5



Grammer Group: Income statement

in € '000	Q1 2007	Q1 2006	% change
Revenue	237,670	222,598	7%
Cost of sales	196,515	183,748	7%
Gross profit	41,156	38,850	6%
Selling expenses	9,752	9,554	2%
Administrative expenses	22,793	18,114	26%
Other operating income	1,462	1,289	13%
Profit from operations (EBIT)	10,072	12,471	-19%
Financial costs	-2,508	-1,777	41%
Earnings before income tax	7,565	10,694	-29%
Income tax	3,943	4,686	-16%
Net income	3,622	6,008	-40%

Appendix

5



Grammer Group: Cash flow statement

in € '000	Q1 2007	Q1 2006	change in € '000
Net income for the year	3,622	6,008	-2,386
Amortization, depreciation	5,730	5,793	-63
Changes provisions, working capital and other changes	-23,869	-17,575	-6,294
Operating cash flow	-14,517	-5,774	-8,743
Cash flow from investing activities	-6,136	-4,157	-1,979
Free cash flow	-20,653	-9,931	-10,722
Dividend payment	0	0	0
Changes in non-current financial liabilities	-3,397	-1,262	-2,135
Net change in cash and cash equivalents	-24,050	-11,193	-12,857
Cash and equivalents at beginning of period	16,258	9,594	6,664
Net change in cash and cash equivalents	-24,050	-11,193	-12,857
Cash and equivalents at end of period	-7,792	-1,599	-6,193



- 1. GRAMMER: SHORT INTRODUCTION
- 2. HIGHLIGHTS Q1 2007
- 3. FINANCIAL RESULTS Q1 2007
- 4. OUTLOOK 2007
- 5. APPENDIX
- 6. **DISCLAIMER**

Disclaimer



This presentation has been prepared by Grammer AG solely for the telephone conference held in Amberg on May 14, 2007. It has not been independently verified. It does not constitute an offer, invitation or recommendation to purchase or subscribe for any shares or other securities issued by Grammer AG and neither shall any part of it form the basis of, or be relied upon in connection with, any contract or commitment whatsoever.

Neither Grammer AG nor any of their affiliates, advisors or representatives shall consequently have any liability whatsoever (in negligence or otherwise) for any loss that may arise from any use of this document or its contents or otherwise arising in connection with this document.

This presentation includes assumptions, estimates, forecasts and other forward-looking statements, including statements about our beliefs and expectations regarding future developments as well as their effect on the results of Grammer. These statements are based on plans, estimates and projections as currently available to the management of Grammer. These statements therefore speak only as of the date they are made, and we undertake no obligation to publicly update any of them in the light of new information or future events. Furthermore, although the management is of the opinion that these statements and their underlying beliefs and expectations are realistic, no guarantee can be given that the expected developments and effects will actually occur. Many factors may cause the actual development to be materially different from the expectations expressed here. Such factors include, for example and without limitation, changes in general economic and business conditions, fluctuations in currency exchange rates or interest rates, the introduction of competing products, the lack of acceptance for new products or services and changes in business strategy.



Grammer AG PO Box 14 54 92204 Amberg Germany www.grammer.com

Tel: +49 (0)9621-66-2200

Fax: +49 (0)9621-66-32771

E-mail: investor-relations@grammer.com